HOSE, CORD & CABLE REELS



Your Reel Source



HOW TO ORDER TO GET THE PERFECT REEL	SPRING DRIVEN ACCESSORIESpg 17-18
SPRING DRIVEN EZ-COIL & FEATURE FOCUS	TECHNICAL INFORMATION WARRANTY & SAFETY INFO
EZ-COIL SPRING DRIVEN	

	SERIES	PAGE	SPRING DRIVEN	HAND CRANK	MOTORIZED	HOSE I.D / Cord ga	MAX PSI / AMPS	Sailas Page Spring driven Hand crank Motorized Cord Ga	MAX PSI / AMPS
0.	EZ-P Series Performance hose reels	6	•			1/4" - 1/2"	Up to 5000	EZ-SG Series Side mount hose reels with guide arm	72" Up to 5000
	EZ-SH Series Heavy duty Super Hub™ hose reels	7	•			1/4" - 3/4"	Up to 5000	EZ-PW & EZ-SHW Series Welding hose reels	200
	EZ-T Series Supreme duty "truck mount" reels with Super Hub™ & a full frame	8	•			1/4" - 1"	Up to 5000	EZ-PC Series Power cord reels 14 • 10 GA - 1	6 GA Up to 35A
	EZ-EN Series Enclosed hose reels	9	•			1/4" - 1/2"	Up to 5000	EZ-SD Series Static discharge cable reels 15 • 3/32	Up to 100A
	EZ-E Series Expandable bank system hose reels	10	•			1/4" - 1/2"	Up to 5000	EZ-DEF & EZ-Fuel Series DEF and fuel hose reels	1" 300
	EZ-S Series Side mount hose reels	11	•			1/4" - 1/2"	Up to 5000	ACCESSORIES Reel accessories & 17 & a 1/4" - & a 10 GA - 1	5000



SELECTING THE PROPER REEL

HOW TO ORDER

THE SIZE, LENGTH AND TYPE OF HOSE TO BE HANDLED ARE PRIMARY FACTORS IN SELECTING THE PROPER REEL FOR YOUR JOB. THE FOLLOWING **POINTS SHOULD BE CONSIDERED:**

1. HOSE I.D., O.D. & LENGTH

When space permits, select a reel with greater hose capacity than you require. This allows you to rewind the hose with less care and keeps the hose well protected within the disc dimension, even if the hose is not wound in uniform coils. (See hose selection chart below)

2. SIZE & TYPE OF SWIVEL JOINT & SEAL FOR **INLET & OUTLET**

In selecting your reel please note the size of your hose versus the inlet and outlet sizes. Reducing your fitting & hose size will allow for more hose capacity. Please refer to the o-ring seal compatibility chart on page 50 for special application requirements.

3. RETRACTION METHOD & PROPER USE

Choose from Spring Driven, Hand Crank or Motor Driven retraction.

SPRING DRIVEN: Automatic rewind requiring no power source. Operator is to quide the hose or cord as it self-retracts and wraps around the drum. For models to be mounted 15 feet above the floor, consult factory & specify on P.O.'s for proper spring retraction motor.

HAND CRANK: Operator must manually crank the reel and guide the hose or cord evenly as it wraps around the drum to reach full capacity.

MOTOR DRIVEN: Requires a power source to operate in AC, DC, Air or Hydraulic power. On/Off switches and speed controllers are available to help control retraction speed. You must guide the hose or cord efficiently back on the reel to reach full capacity.

4. MOUNTING POSITION

Determine which mounting position you require. All reels are shipped in the floor-ceiling mount (FM) position with the exception of the "T," "EN," and "SD" Series, which are shipped in the wall-truck mount (WM) position. See diagram to the right for the "SP & DP" Series as well.

5. CHOOSE TYPE OF HOSE

Consider temperature, product type and pressure required (PSI).

Always use good quality hose rated for the service and operating pressure required. Poor quality hose tends to expand and contract under pressure surges. When this happens, hose remaining on the reel may bind and become difficult to handle. In extreme cases, poor quality hose may expand under pressure to the extent that the reel becomes distorted and inoperable.

6. ADDITIONAL OPTIONS

Customize your reel to meet your exact requirements. Once you select your reel type consider the different add-on features such as roller brackets, special mounting brackets, carry handles or a cart for portability. See the options available indicated on each page.

E-MAIL INFORMATION

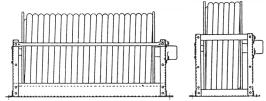
If you would like more information, feel free to e-mail us concerning your order or general questions you may have.

For general info or questions: info@coxreels.com

For technical assistance: techassist@coxreels.com

HOSE SELECTION

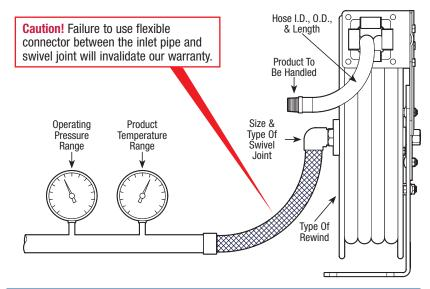
The drawing below shows two reels with different shapes and dimensions but with identical hose capacity. In most cases, more than one reel will handle the size and length of hose you need, so you can specify a reel to fit your space requirements



See Page 50 For Hose Assemblies & Component Parts

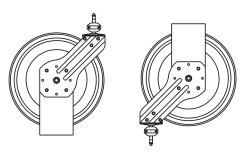
BASIC INFORMATION

The Diagram Below Indicates The Basic Information Which Should Be Determined Before Ordering.



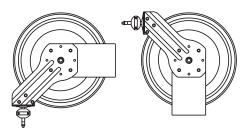
MOUNTING POSITIONS

The Diagrams Below Indicate The Mounting Positions Which Should Be Determined Before Ordering.



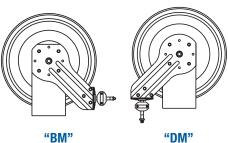
"FM" Floor-Ceiling Mount

All reels are shipped in this position unless specified with the exception of the T. EN. SD. SP & DP Series



"WM" Wall-Truck Mount

EZ-T. EZ-EN & EZ-SD Series are shipped in this position unless specified



Bottom-Truck Mount

Down Mount



SAFETY CONTROLLED RETRACTION

COXREELS Safety Series reels featuring the patented EZ-Coil® Rewind Safety System, engineered and developed exclusively by Coxreels, are the only choice for safe spring driven hose, cord and cable reel operation in the workplace. EZ-Coil® works uni-directionally without any increase to the amount of resistance when pulling out the hose, cord or cable. But, when engaged upon recoil, it controls the aggressive spring motor energy resulting in a reel that retracts at a safe and steady pace. Upgrade your workplace with EZ-Coil® equipped professional grade industrial hose, cord, and cable reels!

INCREASED SAFETY HOW?

▶ Reduce retraction speed by up to 80%

Control hose or cord whip hazard

Requires no external power source

Enhance operator and workplace safety

Keep your workplace organized

Utilize space and maximize efficiency

Improve hose, cord & cable management

Extend longevity of hose, cord & cable

Increase productivity









UUR PATENTED SAFETY SYSTEM THAT RETRACTS UP TO 80% SLOWER THAN CONVENTIONAL SPRING DRIVEN REELS

Adjustable solid rubber hose stop for lead length positioning .

Versatile guide arm adjusts to wall, floor, ceiling & vehicle mounting ←

External fluid path with machined from solid brass 90° full-flow NPT swivel that screws directly on 1" solid steel axle, for simple seal maintenance and fast and easy hose installation •

High quality steel construction with our durable CPC™ powder coat finish ←

Heavy duty spun discs with rolled edges for greater strength, made with first of it's kind CNC robotic spin cell •

Enclosed factory tuned and matched cartridge-style spring motor for safe and easy maintenance •

Heavy gauge 1/4" steel base & support post for maximum stability -

ALSO AVAILABLE WITH STAINLESS STEEL construction & swivel

SUPER HUBTM **EOUIPPED MODELS:**

INCREASED REEL STRENGTH for more demanding applications with multiple support to the axle



CORD REELS:

Heavy gauge powder coated steel components cover protecting the slip ring & all electrical components .

Includes 5' lead cable & grounding plug • (Except on less cord models)

Choice of electrical accessories





Go online to view videos of features & benefits www.COXREELS.com











5



EZ-P SERIES

PERFORMANCE HOSE REELS



EZ-P SERIES :: REEL SPECIFICATIONS

- External fluid path with machined from solid brass 90° full-flow NPT swivel inlet (Zinc plated steel swivel on HP models)
- · Swivel Seals: NITRILE

DESIGN & STRUCTURE

- · Sturdy single pedestal reel with space saving design facilitates workplace organization
- · Guide arm adjusts to wall, floor, vehicle & overhead positions
- · Solid one piece, heavy gauge 1/4" steel base & support post for maximum stability
- 1" solid steel axle & lubricated precision bearings for smooth rotation

RETRACTION

- OUR PATENTED SAFETY SYSTEM THAT RETRACTS UP TO 80% SLOWER THAN CONVENTIONAL SPRING DRIVEN REELS
- · Enclosed factory tuned & matched cartridge-style spring motor
- · Non-corrosive stainless steel spring, pawl & zinc plated ratchet
- · Multi-position lock ratchet mechanism secures hose at desired length

SIGNATURE FEATURES

- · Professional grade heavy duty steel construction
- Durable proprietary CPC™ powder coat process
- · Rolled edges & ribbed discs provide strength & safety
- · Leading 2-year manufacturer's limited warranty
- · Made in the U.S.A. Sold & Supported Worldwide

POSSIBLE FIELDS OF APPLICATION

- · Air/Water Services
- · Pneumatic Tools
- Washdown
- Lubrication
- · Chemical Fluid Transfer
- · Manufacturing Plants & Facilities
- · Maintenance, Repair & Operations
- · Automotive & Fleet Service Centers
- · General Industrial

ACCESSORIZE YOUR REEL :: PG 17

- · 0-Rings & Swivels
- Hoses
- · Mounting Brackets
- · Assorted Reel Accessories

COXREELS® EZ-P Series "Performance" spring driven hose reels have a long history of dependability and trouble free performance. Their compact space-saving size and heavy duty construction make them highly versatile and virtually indestructible. Time-tested proven components, superior design and craftsmanship have contributed to it's worldwide reputation as the

most trusted hose reel. LOW PRESSURE

Models with hose are for air or water service with a maximum temperature 150° F. Models less hose can be used for air, water or oil. Note: Do not exceed listed hose O.D. to obtain maximum length.

			HOSE				LESS HO	er .	
			UNDE				TE99 IIU	9E	SIZE
	MODEL	I.D.	0.D.	FT.	PSI	APRX. LBS.	MODEL	APRX. LBS.	INDEX
	EZ-P-LP-125	1/4"	1/2"	25	300	27	EZ-P-LPL-125	24	1
	EZ-P-LP-135	1/4"	1/2"	35	300	28	EZ-P-LPL-135	25	1
	EZ-P-LP-150	1/4"	1/2"	50	300	40	EZ-P-LPL-150	35	3
	EZ-P-LP-325	3/8"	5/8"	25	300	28	EZ-P-LPL-325	25	2
	EZ-P-LP-330	3/8"	5/8"	30	300	37	EZ-P-LPL-330	33	3
1	EZ-P-LP-335	3/8"	5/8"	35	300	38	EZ-P-LPL-335	34	3
	EZ-P-LP-350	3/8"	5/8"	50	300	43	EZ-P-LPL-350	36	3
	EZ-P-LP-430	1/2"	3/4"	30	300	45	EZ-P-LPL-430	40	4
	EZ-P-LP-450	1/2"	3/4"	50	300	48	EZ-P-LPL-450	43	4

MEDIUM PRESSURE

Reels are furnished with standard one wire braid hose suitable for air, water or oil applications. Hose exceeds SAE R1 specifications. Maximum temperature 250° F. Note: Do not exceed listed hose O.D. to obtain maxi

		HOSE	LESS HO	SE	SIZE			
MODEL	I.D.	0.D.	FT.	PSI	APRX. LBS.	MODEL	APRX. LBS.	INDEX
EZ-P-MP-425	1/2"	13/16"	25	2500	49	EZ-P-MPL-425	42	4
EZ-P-MP-430	1/2"	13/16"	30	2500	51	EZ-P-MPL-430	43	4

HIGH PRESSURE

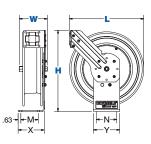
Reels are furnished standard with S.A.E. 100R16 #1 or #2 wire braid hose suitable for grease and hydraulic oil applications. Maximum temp. 250° F. Note: Do not exceed listed hose 0.D. to obtain maximum length.

		HOSE				LESS HO	SE	SIZE
MODEL	I.D.	0.D.	FT.	PSI	APRX. LBS.	MODEL	APRX. LBS.	INDEX
EZ-P-HP-125	1/4"	9/16"	25	5000	48	EZ-P-HP-125	42	4
EZ-P-HP-325	3/8"	11/16"	25	4000	49	EZ-P-HP-325	42	4

RFFI DIMFNSIONS Technical Data Shoots Available On Website

IILLL DIII	LIIOI	UIIU I	cillical Da	la sileets r	Available U	ii website	
SIZE INDEX	w	н	L	Х	Y	М	N
1	57/8"	147/8"	131/2"	5"	6"	3"	5"
2	6 ¹ /2"	14 ⁷ /8"	13½"	5"	6"	3"	5"
3	63/4"	185⁄8"	171/8"	6"	6"	4"	5"
4	7"	185⁄8"	171/8"	6"	6"	4"	5"

-Overall Dimensions -L Mounting Pattern 1.63





Based on an independent evaluation performed by COXREELS Depending on certain conditions, results may vary



HEAVY DUTY HOSE REELS EZ-SH, EZ-MP & EZ-HP SERIES

COXREELS® EZ-SH Series "Super Hub™" spring driven hose reels, like the EZ-P Series, have a long history of dependable performance. The larger chassis and frame accommodate longer lengths and larger diameters of hose. Coxreels' original Super Hub™ dual axle support system increases the stability during operation, reduces vibration and strengthens the structural integrity of the reel.

LOW PRESSURE

Models with hose are for air or water service with a maximum temperature 150° F. Models less hose can be used for air, water or oil. Note: Do not exceed listed hose 0.D. to obtain maximum length.

		HOS	E			LESS H	DSE	SIZE
MODEL	I.D.	0.D.	FT.	PSI	APRX. LBS.	MODEL	APRX. LBS.	INDEX
EZ-SH-350	3/8"	5/8"	50	300	50	EZ-SHL-350	44	1
EZ-SH-375	3/8"	5/8"	75	300	68	EZ-SHL-375	59	2
EZ-SH-3100	3/8"	5/8"	100	300	71	EZ-SHL-3100	60	2
EZ-SH-450	1/2"	3/4"	50	300	54	EZ-SHL-450	46	1
EZ-SH-475	1/2"	3/4"	75	300	68	EZ-SHL-475	57	3
EZ-SH-4100	1/2"	3/4"	100	300	81	EZ-SHL-4100	66	3
EZ-SH-525	3/4"	1 ¹ /16"	25	300	52	EZ-SHL-525	45	4
EZ-SH-550	3/4"	1 ¹ /16"	50	300	69	EZ-SHL-550	56	5



MEDIUM PRESSURE

Reels are furnished with standard one wire braid hose suitable for air, water or oil applications. Hose exceeds SAE R1 specifications. Maximum temperature 250° F. Note: Do not exceed listed hose O.D. to obtain maximum length

		HOSE				LESS HO	DSE	SIZE
MODEL	I.D.	0.D.	FT.	PSI	APRX. LBS.	MODEL	APRX. LBS.	INDEX
EZ-MP-350	3/8"	11/16"	50	3000	65	EZ-MPL-350	53	1
EZ-MP-450	1/2"	13/16"	50	2500	67	EZ-MPL-450	53	6

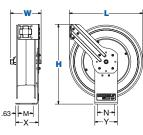
HIGH PRESSURE

Reels are furnished standard with S.A.E. 100R16 #1 or #2 wire braid hose suitable for grease and hydraulic oil applications. Maximum temp. 250° F. Note: Do not exceed listed hose 0.D. to obtain maximum length.

тоттри шеге и и и и и и и и и и и и и и и и и и								
		HOSE				LESS HO	DSE	SIZE
MODEL	I.D.	0.D.	FT.	PSI	APRX. LBS.	MODEL	APRX. LBS.	INDEX
EZ-HP-150	1/4"	9/16"	50	5000	64	EZ-HPL-150	53	6
EZ-HP-350	3/8"	11/16"	50	4000	65	EZ-HPL-350	53	7

REEL DIMENSIONS Technical Data Sheets Available On Website

SIZE INDEX	W	Н	L	Х	Υ	М	N
1	81/4"	211/4"	19½"	6"	6"	4"	5"
2	81/4"	211/4"	24"	6"	6"	4"	5"
3	8¾"	25½"	24"	6"	6"	4"	5"
4	9¾"	25½"	19½"	6"	6"	4"	5"
5	97/8"	25½"	24"	6"	6"	4"	5"
6	8¾"	25½"	19½"	6"	6"	4"	5"
7	91/4"	25½"	19½"	6"	6"	4"	5"
	Ov	erall Dimer	sions —		SP —	L Mounting	Pattern





Based on an independent evaluation performed by COXREELS

EZ-SH, EZ-MP & EZ-HP SERIES :: REEL SPECIFICATIONS

- External fluid path with machined from solid brass 90° full-flow NPT swivel inlet (Zinc plated steel swivel on HP models)
- · Swivel Seals: NITRILE

DESIGN & STRUCTURE

- Sturdy single pedestal reel features Coxreels' exclusive Super Hub™ dual axle support system
- · Guide arm adjusts to wall, floor, vehicle & overhead positions
- · Solid one piece, heavy gauge 1/4" steel base & support post for maximum stability
- · 1" solid steel axle & lubricated precision bearings for smooth rotation

EZ-COIL RETRACTION

- OUR PATENTED SAFETY SYSTEM THAT RETRACTS UP TO 80% SLOWER THAN CONVENTIONAL SPRING DRIVEN REELS
- · Enclosed factory tuned & matched cartridge-style spring motor
- · Non-corrosive stainless steel spring, pawl & zinc plated ratchet
- · Multi-position lock ratchet mechanism secures hose at desired length

SIGNATURE FEATURES

- · Professional grade heavy duty steel construction
- Durable proprietary CPC[™] powder coat process
- · Rolled edges & ribbed discs provide strength & safety
- · Leading 2-year manufacturer's limited warranty
- · Made in the U.S.A. Sold & Supported Worldwide

POSSIBLE FIELDS OF APPLICATION

- · Air/Water Services
- · Pneumatic Tools
- Washdown
- Lubrication
- · Service / Mechanic / **Utility Vehicles**
- · Chemical Fluid Transfer
- · General Industrial
- Manufacturing Plants & **Facilities**
- Maintenance, Repair & Operations
- Automotive & Fleet Service Centers





- · 0-Rings & Swivels
- · Mounting Brackets
- · Assorted Reel Accessories



EZ-T SERIES

SUPREME DUTY HOSE REELS



EZ-T SERIES :: REEL SPECIFICATIONS

- External fluid path with machined from solid brass 90° full-flow NPT swivel inlet (Zinc plated steel swivel on HP models)
- · Swivel Seals: NITRILE
- · Electroless nickel plated steel swivel on 1" models

DESIGN & STRUCTURE

- Sturdy dual pedestal reel features Coxreels' exclusive Super Hub™ dual axle support system
- · Built for rugged mobile applications
- · Guide arm adjusts to wall, floor, vehicle & overhead positions
- · Stainless Steel rollers on 3/4" & 1" models
- Solid one piece, heavy gauge 1/4" steel base & support posts for maximum strength
- · 1" solid steel axle & lubricated precision bearings for smooth rotation

EZ-COIL RETRACTION

- OUR PATENTED SAFETY SYSTEM THAT RETRACTS UP TO 80% SLOWER THAN CONVENTIONAL SPRING DRIVEN REELS
- · Enclosed factory tuned & matched cartridge-style spring motor
- Non-corrosive stainless steel spring, pawl & zinc plated ratchet
- · Multi-position lock ratchet mechanism secures hose at desired length

SIGNATURE FEATURES

- · Professional grade heavy duty steel construction
- Durable proprietary CPC[™] powder coat process
- · Rolled edges & ribbed discs provide strength & safety
- · Leading 2-year manufacturer's limited warranty
- · Made in the U.S.A. Sold & Supported Worldwide

POSSIBLE FIELDS OF APPLICATION

- · Air/Water Services
- · Pneumatic Tools
- Washdown
- Lubrication
- Fuel Delivery
- · Chemical Fluid Transfer
- · General Industrial
- · Manufacturing Plants
- · Lube Skids & Trucks
- · Service / Mechanic / **Utility Vehicles**
- · Mining, Construction & Railroad Operations
- Automotive, Fleet
 & Aircraft Maintenance

ACCESSORIZE YOUR REEL :: PG 17

- · 0-Rings & Swivels
- · Mounting Brackets
- · Assorted Reel Accessories

COXREELS® EZ-T Series "Truck Mount" spring driven hose reels are the toughest hose reels in the spring driven line. The extra large chassis with dual pedestal-style arms and Coxreels' Super Hub™ provides triple axle support while reducing vibration and

strengthening the structural integrity of the reel. Making it perfect for off-road applications that demand reliability in the most abusive and demanding environments.

LOW PRESSURE

Models with hose are for air or water service with a maximum temperature 150° F. Models less hose can be used for air, water or oil. Note: Do not exceed listed hose 0.D. to obtain maximum length.

		HOSE				LESS HO	SE	SIZE
MODEL	I.D.	0.D.	FT.	PSI	APRX. LBS.	MODEL	APRX. LBS.	INDEX
EZ-TSH-350	3/8"	5/8"	50	300	61	EZ-TSHL-350	55	1
EZ-TSH-375	3/8"	5/8"	75	300	82	EZ-TSHL-375	73	2
EZ-TSH-3100	3/8"	5/8"	100	300	85	EZ-TSHL-3100	74	2
EZ-TSH-450	1/2"	3/4"	50	300	63	EZ-TSHL-450	55	1
EZ-TSH-475	1/2"	3/4"	75	300	82	EZ-TSHL-475	71	2
EZ-TSH-4100	1/2"	3/4"	100	300	95	EZ-TSHL-4100	80	2
EZ-TSH-535	3/4"	1 ¹ /16"	35	300	77	EZ-TSHL-535	67	3
EZ-TSH-550	3/4"	1 ¹ /16"	50	300	83	EZ-TSHL-550	70	3

MEDIUM PRESSURE

Reels are furnished with standard one wire braid hose suitable for air, water or oil applications. Hose exceeds SAE R1 specifications. Maximum temperature 250° F. Note: Do not exceed listed hose 0.D. to obtain maximum length.

		HOSE				LESS HO	SE	SIZE
MODEL	I.D.	0.D.	FT.	PSI	APRX. LBS.	MODEL	APRX. LBS.	INDEX
EZ-TMP-350	3/8"	11/16"	50	3000	74	EZ-TMPL-350	61	1
EZ-TMP-375	3/8"	11/16"	75	3000	99	EZ-TMPL-375	80	2
EZ-TMP-450	1/2"	13/16"	50	2500	77	EZ-TMPL-450	64	1
EZ-TMP-475	1/2"	13/16"	75	2500	100	EZ-TMPL-475	80	2
EZ-TMP-550	3/4"	11/16"	50	1500	94	EZ-TMPL-550	74	3

HIGH PRESSURE

Reels are furnished standard with S.A.E. 100R16 #1 or #2 wire braid hose suitable for grease and hydraulic oil applications. Maximum temp. 250° F. Note: Do not exceed listed hose O.D. to obtain maximum length.

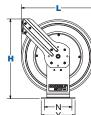
		HOSE				LESS HO	SE	SIZE
MODEL	I.D.	0.D.	FT.	PSI	APRX. LBS.	MODEL	APRX. LBS.	INDEX
EZ-THP-150	1/4"	9/16"	50	5000	74	EZ-THPL-150	62	1
EZ-THP-175	1/4"	9/16"	75	5000	88	EZ-THPL-175	71	2
EZ-THP-1100	1/4"	9/16"	100	5000	104	EZ-THPL-1100	82	2
EZ-THP-350	3/8"	11/16"	50	4000	78	EZ-THPL-350	66	1
EZ-THP-375	3/8"	11/16"	75	4000	98	EZ-THPL-375	80	2

RFFI NIMENSIONS Technical Data Sheets Available On Website

		<u> </u>	omnour De	ita Onooto i	wanabio o	II WODDIEG	
SIZE INDEX	w	н	L	Х	Υ	М	N
1	93⁄8"	211/4"	19½"	8"	9"	7"	8"
2	93⁄8"	251/2"	24"	8"	9"	7"	8"
3	97/8"	251/2"	24"	8"	9"	7"	8"
		- D:	-			8.4	

-Overall Dimensions -Mounting Pattern







Conventional SPRING DRIVEN REELS

5 ft./sec.

SPEED **25** ft./sec. WHIPPING 5-15 ft. 1 ft. 0-1 ft./lbs. IMPACT 500 ft./lbs.

Based on an independent evaluation performed by COXREELS

Depending on certain conditions, results may vary.





ENCLOSED HOSE REELS

EZ-EN SERIES

COXREELS® EZ-EN Series "Enclosed" spring driven hose reels are protected by a powder coated steel casing that shields out the elements to protect and extend the life of the reel, the hose and the components inside. It adds a neat, tidy, aesthetic appearance to work environments that demand a clean and professional look. The 3 piece casing is easy to assemble and disassemble for simple installation and maintenance.

LOW PRESSURE

Models with hose are for air or water service with a maximum temperature 150° F. Models less hose can be used for air, water or oil. Note: Do not exceed listed hose 0.D. to obtain maximum length.

		HOSE				LESS HOS	SIZE	
MODEL	I.D.	0.D.	FT.	PSI	APRX. LBS.	MODEL	APRX. LBS.	INDEX
EZ-EN-325	3/8"	5/8"	25	300	49	EZ-ENL-325	46	1
EZ-EN-350	3/8"	5/8"	50	300	65	EZ-ENL-350	58	2
EZ-EN-425	1/2"	3/4"	25	300	63	EZ-ENL-425	58	1
EZ-EN-450	1/2"	3/4"	50	300	69	EZ-ENL-450	64	2

MEDIUM PRESSURE

Reels are furnished with standard one wire braid hose suitable for air, water or oil applications. Hose exceeds SAE R1 specifications. Maximum temperature 250° F. Note: Do not exceed listed hose 0.D. to obtain maximum length.

		HOSI	:			LESS HO	SIZE	
MODEL	I.D.	0.D.	FT.	PSI	APRX. LBS.	MODEL	APRX. LBS.	INDEX
EZ-ENM-325	3/8"	11/16"	25	3000	61	EZ-ENML-325	54	1
EZ-ENM-350	3/8"	11/16"	50	3000	80	EZ-ENML-350	68	2
EZ-ENM-425	1/2"	¹³ /16"	25	2500	61	EZ-ENML-425	54	1
EZ-ENM-450	1/2"	13/16"	50	2500	82	EZ-ENML-450	68	2

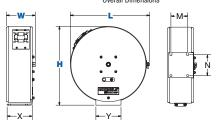
HIGH PRESSURE

Reels are furnished standard with S.A.E. 100R16 #1 or #2 wire braid hose suitable for grease and hydraulic oil applications. Maximum temp. 250° F. Note: Do not exceed listed hose O.D. to obtain maximum length.

		HOSI	LESS HOS	SIZE				
MODEL	I.D.	0.D.	FT.	PSI	APRX. LBS.	MODEL	APRX. LBS.	INDEX
EZ-ENH-125	1/4"	9/16"	25	5000	60	EZ-ENHL-125	54	1
EZ-ENH-150	1/4"	9/16"	50	5000	79	EZ-ENHL-150	68	2
EZ-ENH-350	3/8"	11/16"	50	4000	80	EZ-ENHL-350	68	2

REEL DIMENSIONS Technical Data Sheets Available On Website

SIZE INDEX	w	н	L	Х	Y	М	N
1	67/8"	187⁄8"	19"	6"	6"	4"	5"
2	81/2"	213/4"	217/8"	6"	6"	4"	5"
		Overall Dimensions		- Ro	100	Mountin	n Pattern





Based on an independent evaluation performed by COXREELS. Depending on certain conditions, results may vary.



EZ-EN SERIES :: REEL SPECIFICATIONS

SWIVEL

- · Machined from solid brass 90° full-flow NPT swivel inlet (Zinc plated steel swivel on HP models)
- · Swivel Seals: NITRILE

DESIGN & STRUCTURE

- · Sturdy enclosed reel for aesthetic purposes & greater hose protection
- · Models with size index #2 feature Coxreels' exclusive Super Hub™ dual axle support system
- · Solid one piece, heavy gauge 1/4" steel base & support post for maximum stability
- · 1" solid steel axle & lubricated precision bearings for smooth rotation
- · Heavy gauge steel 3-piece casing with adjustable hose roller guide

EZZECOIL RETRACTION A

- **OUR PATENTED SAFETY SYSTEM THAT RETRACTS UP TO** 80% SLOWER THAN CONVENTIONAL SPRING DRIVEN REELS
- · Enclosed factory tuned & matched cartridge-style spring motor
- · Non corrosive stainless steel spring, pawl & zinc plated ratchet
- · Multi-position lock ratchet mechanism secures hose at desired length

SIGNATURE FEATURES

- · Professional grade heavy duty steel construction
- Durable proprietary CPC[™] powder coat process
- · Rolled edges & ribbed discs provide strength & safety
- · Leading 2-year manufacturer's limited warranty
- · Made in the U.S.A. Sold & Supported Worldwide

▶ POSSIBLE FIELDS OF APPLICATION

- · Air/Water Services
- Pneumatic Tools
- Lubrication
- · Chemical Fluid Transfer
- · General Industrial
- · Restaurants & Commercial **Kitchens**
- · Grocery Stores
- · Food & Chemical Plants



- · 0-Rings & Swivels
- · Mounting Brackets
- · Assorted Reel Accessories



EZ-E SERIES

EXPANDABLE METAL CABINETS



EZ-E SERIES :: REEL SPECIFICATIONS

- External fluid path with machined from solid brass 90° full-flow NPT swivel inlet (Zinc plated steel swivel on HP models)
- · Swivel Seals: NITRILE

DESIGN & STRUCTURE

- · Designed for expandable metal cabinets & multiple reel bank systems
- · Solid one piece, heavy gauge 1/4" steel base & support post for maximum stability
- 1" solid steel axle & lubricated precision bearings for smooth rotation

EZ_COIL RETRACTION

- OUR PATENTED SAFETY SYSTEM THAT RETRACTS UP TO 80% SLOWER THAN CONVENTIONAL SPRING DRIVEN REELS
- Enclosed factory tuned & matched cartridge-style spring motor
- · Non corrosive stainless steel spring, pawl & zinc plated ratchet
- · Multi-position lock ratchet mechanism secures hose at desired length

SIGNATURE FEATURES

- · Professional grade heavy duty steel construction
- Durable proprietary CPC[™] powder coat process
- · Rolled edges & ribbed discs provide strength & safety
- · Leading 2-year manufacturer's limited warranty
- · Made in the U.S.A. Sold & Supported Worldwide

POSSIBLE FIELDS OF APPLICATION

- · Air/Water Services
- · Pneumatic Tools
- Washdown
- Lubrication
- · Chemical Fluid Transfer
- · General Industrial
- · Cabinet Mount
- · Manufacturing Plants & Facilities
- · Maintenance, Repair & Operations
- · Automotive Dealerships
- Ouick Lube Service Centers

ACCESSORIZE YOUR REEL :: PG 17



· Mounting Cabinet



- Assorted Reel Accessories

COXREELS® EZ-E Series "Expandable" multiple bank system is the pinnacle in professional appearance and organization. The cabinets are interlocking and expandable to any number of spring driven reel assemblies required. Designed for easy installation, maintenance and servicing the EZ-E Series system is truly the professional's choice for multimedia delivery in one custom package.

LOW PRESSURE

Models with hose are for air or water service with a maximum temperature 150° F. Models less hose can be used for air, water or oil. Note: Do not exceed listed hose 0.D. to obtain maximum length.

		HOSI				LESS HO	SE	SIZE
MODEL	I.D.	0.D.	FT.	PSI	APRX. LBS.	MODEL	APRX. LBS.	INDEX
EZ-E-LP-330	3/8"	5/8"	30	300	33	EZ-E-LPL-330	29	1
EZ-E-LP-350	3/8"	5/8"	50	300	46	EZ-E-LPL-350	40	2
EZ-E-LP-430	1/2"	3/4"	30	300	41	EZ-E-LPL-430	36	1
EZ-E-LP-450	1/2"	3/4"	50	300	50	EZ-E-LPL-450	42	2

MEDIUM PRESSURE

Reels are furnished with standard one wire braid hose suitable for air, water or oil applications. Hose exceeds SAE R1 specifications. Maximum temperature 250° F. Note: Do not exceed listed hose 0.D. to obtain maximum length.

		HOS	LESS HO	SIZE				
MODEL	I.D.	0.D.	FT.	PSI	APRX. LBS.	MODEL	APRX. LBS.	INDEX
EZ-E-MP-330	3/8"	5/8"	30	3000	47	EZ-E-MPL-330	39	1
EZ-E-MP-350	3/8"	5/8"	50	3000	61	EZ-E-MPL-350	49	2
EZ-E-MP-430	1/2"	3/4"	30	2500	47	EZ-E-MPL-430	39	1
EZ-E-MP-450	1/2"	3/4"	50	2500	63	EZ-E-MPL-450	49	2

HIGH PRESSURE

Reels are furnished standard with S.A.E. 100R16 #1 or #2 wire braid hose suitable for grease and hydraulic oil applications. Maximum temp 250° F Note: Do not exceed listed hose 0.0 to obtain maximum length

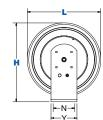
tomp. 200 Tributor 20 Hot oxfood Hotol Hotol Gold to Grand Hadding Inc.											
		HOSI				LESS HO	SE	SIZE			
MODEL	I.D.	0.D.	FT.	PSI	APRX. LBS.	MODEL	APRX. LBS.	INDEX			
EZ-E-HP-130	1/4"	9/16"	30	5000	46	EZ-E-HPL-130	39	3			
EZ-E-HP-150	1/4"	9/16"	50	5000	60	EZ-E-HPL-150	49	4			
EZ-E-HP-330	3/8"	11/16"	30	4000	47	EZ-E-HPL-330	39	3			
EZ-E-HP-350	3/8"	11/16"	50	4000	61	EZ-E-HPL-350	49	4			

REFL DIMENSIONS Technical Data Sheets Available On Website

Technical Data oned Available on Website										
SIZE INDEX	w	н	L	Х	Υ	М	N			
1	61/8"	181/4"	171/4"	6"	6"	4"	5"			
2	83/4"	21"	195⁄8"	6"	6"	4"	5"			
3	7"	181/4"	171/4"	6"	6"	4"	5"			
4	91/4"	21"	195⁄8"	6"	6"	4"	5"			

Overall Dimensions Base Mounting Pattern





COXREELS® ACCESSORY

Cabinet

Length: 241/2" Width: 111/8" Height: 221/4"

- · Unlimited expandability
- · Easy to install
- · Cabinet constructed of 14 gauge steel with 4-roller non-snag hose guide system for reduced hose wear
- All steel access panel
- Mounting bracket is 3/16" bent steel, fits 3" to 81/2" flange on "I" or "H" beam
- · Easy access for connection of air, water, oil & grease

METAL CABINET: #1796-2

END PANELS: #1798-1 Includes cabinet, access panel & mounting bracket. Weight: 45 lbs. Includes a set of two, all steel construction. Finished & caps the ends of each bank. Weight: 8 lbs.





SIDE MOUNT HOSE REELS FOR CABINET MOUNT EZ-S SERIES

COXREELS® EZ-S Series " Side Mount" spring driven hose reels for cabinet mount are compact, versatile and unique in the way they mount and operate. They feature a simple two-bolt mounting pattern for easy installation and detachment for multiple workstation applications. EZ-S Series is available for air/water, oil, grease, oxy-acetylene and T Grade gas welding hose. The 360° hose direction allows the user to operate the reel in any direction the job demands. Common applications include service units, tool benches, tool boxes, vertical walls and beams, vehicle lift systems, machine tools, service vehicles or any flat vertical surface.

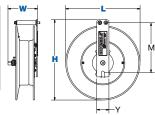
S SERIES LOW PRESSURE

Models with hose are for air or water service with a maximum temperature 150° F. Models less hose can be used for air, water or oil. Note: Do not exceed listed hose 0.D. to obtain maximum length.

		HOS	E				LESS HOS	E	SIZE
MODEL	MOUNT	I.D.	0.D.	FT.	PSI	APRX. LBS.	MODEL	APRX. LBS.	INDEX
EZ-SR13-L125	Right	1/4"	1/2"	25	300	18	EZ-SR13L-L125	14	1
EZ-SL13-L125	Left	1/4"	1/2"	25	300	18	EZ-SL13L-L125	14	1
EZ-SR15-L135	Right	1/4"	1/2"	35	300	23	EZ-SR15L-L135	17	2
EZ-SL15-L135	Left	1/4"	1/2"	35	300	23	EZ-SL15L-L135	17	2
EZ-SR15-L325	Right	3/8"	5/8"	25	300	23	EZ-SR15L-L325	17	2
EZ-SL15-L325	Left	3/8"	5/8"	25	300	23	EZ-SL15L-L325	17	2
EZ-SR17-L350	Right	3/8"	5/8"	50	300	32	EZ-SR17L-L350	25	3
EZ-SL17-L350	Left	3/8"	5/8"	50	300	32	EZ-SL17L-L350	25	3
EZ-SR17-L430	Right	1/2"	3/4"	30	300	34	EZ-SR17L-L430	29	3
EZ-SL17-L430	Left	1/2"	3/4"	30	300	34	EZ-SL17L-L430	29	3
EZ-SR19-L450	Right	1/2"	3/4"	50	300	37	EZ-SR19L-L450	29	4
EZ-SL19-L450	Left	1/2"	3/4"	50	300	37	EZ-SL19L-L450	29	4

REEL DIMENSIONS Technical Data Sheets Available On Website

	Technical Data offeets Available off Website											
SIZE INDEX	W	н	L	Y	М							
1	6"	141/4"	13"	21/2"	91/4"							
2	6"	161/2"	151/4"	21/2"	10 ¹ /4"							
3	53/4"	18 ¹ /4"	17"	21/2"	13"							
4	71/2"	203/4"	191/2"	21/2"	14 ¹ /4"							
	Ovi	ons —	Base —	Mounting Pattern								





Based on an independent evaluation performed by COXREELS Depending on certain conditions, results may vary.



EZ-S SERIES :: REEL SPECIFICATIONS

SWIVEL

- External fluid path with machined from solid brass 90° full-flow NPT swivel inlet
- · Swivel Seals: NITRILE

DESIGN & STRUCTURE

- Side mount design for vertical flat surface, cabinet or enclosed space mounts
- 2-bolt mounting pattern easily mounts & detaches for temporary or permanent installation
- Solid one piece, heavy gauge 1/4" steel arm base for maximum stability
- 1" solid steel axle & lubricated precision bearings for smooth rotation
- · Hose control bar prevents hose from slipping off the discs

EZ-COIL RETRACTION

- OUR PATENTED SAFETY SYSTEM THAT RETRACTS UP TO 80% SLOWER THAN CONVENTIONAL SPRING DRIVEN REELS
- Enclosed factory tuned & matched cartridge-style spring motor
- Non corrosive stainless steel spring, pawl & zinc plated ratchet
- Multi-position lock ratchet mechanism secures hose at desired length.
- \bullet Non-locking, less ratchet option available (add suffix -BXC)

SIGNATURE FEATURES

- · Professional grade heavy duty steel construction
- \bullet Durable proprietary $\mathsf{CPC^{\mathsf{TM}}}$ powder coat process
- Rolled edges & ribbed discs provide strength & safety
- · Leading 2-year manufacturer's limited warranty
- · Made in the U.S.A. Sold & Supported Worldwide

POSSIBLE FIELDS OF APPLICATION

- · Air/Water Services
- Pneumatic Tools
- Lubrication
- Chemical Fluid Transfer
- Welding Shops
- General Industrial
- · Cabinet Mount
- Service / Mechanic / Utility Vehicles
- Construction Sites

ACCESSORIZE YOUR REEL :: PG 17

- · 0-Rings & Swivels
- Hoses
- Assorted Reel Accessories



EZ-SG & EZ-SGW SERIES SIDE MOUNT HOSE REELS WITH GUIDE ARM



EZ-SG SERIES :: REEL SPECIFICATIONS

- External fluid path with machined from solid brass 90° full-flow NPT swivel inlet (Zinc plated steel swivel on HP models)
- Swivel Seals: NITRILE
- External fluid path with 90° full-flow dual ported brass swivel offering both connections from the same side of the reel (On EZ-SGW Models)
- Swivel Seals: VITON® (On EZ-SGW Models)

DESIGN & STRUCTURE

- · Side mount design for vertical flat surface, cabinet or enclosed space mounts
- · Adjustable 6 position guide arm & roller assembly provide maximum hose control
- · 2-bolt mounting pattern easily mounts & detaches for temporary or permanent installation
- · Solid one piece, 3/16" steel arm base for maximum stability
- 1" solid steel axle & lubricated precision bearings for smooth rotation

FZ-COIL RETRACTION

- OUR PATENTED SAFETY SYSTEM THAT RETRACTS UP TO 80% SLOWER THAN CONVENTIONAL SPRING DRIVEN REELS
- · Enclosed factory tuned & matched cartridge-style spring motor
- · Non corrosive stainless steel spring, pawl & zinc plated ratchet
- · Multi-position lock ratchet mechanism secures hose at desired length.
- Non-locking, less ratchet option available (add suffix -BXC)

SIGNATURE FEATURES

- · Professional grade heavy duty steel construction
- Durable proprietary CPC[™] powder coat process
- · Rolled edges & ribbed discs provide strength & safety
- · Leading 2-year manufacturer's limited warranty
- · Made in the U.S.A. Sold & Supported Worldwide

POSSIBLE FIELDS OF APPLICATION

- Air/Water Services
- Pneumatic Tools
- Welding Shops
- · Service / Mechanic / **Utility Vehicles**
- · Chemical Fluid Transfer
- · General Industrial
- · Construction Sites

ACCESSORIZE YOUR REEL :: PG 50

- 0-Rings & Swivels
- Hoses
- · Assorted Reel Accessories

COXREELS® EZ-SG & EZ-SGW Series expand the capabilities of the "Side Mount" spring driven hose reels, adding a multi-position guide arm for maximum and convenient hose control. Ideal for tight spaces, the versatile EZ-SG Series (for air/water, oil and grease) and EZ-SGW Series (for oxy-acetylene and T Grade gas welding hose) feature a simple twobolt mounting pattern for easy installation and detachment on any vertical flat surface. Common applications include service vehicles, tool benches, vertical walls and beams, vehicle lift systems, machine tools and more. The guide arm and roller assembly are easily moved to one of the six different positions with a standard 1/2" wrench.

EZ- SG SERIES LOW PRESSURE

Models with hose are for air or water service with a maximum temperature 150° F. Models less hose can be used for air, water or oil. Note: Do not exceed listed hose 0.D. to obtain maximum length.

			LESS HOS	SIZE					
	MODEL	I.D.	0.D.	FT.	PSI	APRX. LBS.	MODEL	APRX. LBS.	INDEX
	EZ-SG13-L125	1/4"	1/2"	25'	300	25	EZ-SG13L-L125	22	1
	EZ-SG13-L135	1/4"	1/2"	35'	300	26	EZ-SG13L-L135	23	1
7	EZ-SG13-L325	3/8"	5/8"	25'	300	26	EZ-SG13L-L325	23	2
	EZ-SG17-L350	3/8"	5/8"	50'	300	40	EZ-SG17L-L350	33	3
	EZ-SG17-L430	1/2"	3/4"	30'	300	42	EZ-SG17L-L430	37	3
	EZ-SG19-L450	1/2"	3/4"	50'	300	52	EZ-SG19L-L450	44	5

EZ-SG SERIES MEDIUM PRESSURE

Reels are furnished with standard one wire braid hose suitable for air, water or oil applications. Hose exceeds SAE R1 specifications. Maximum temperature 250° F. Note: Do not exceed listed hose 0.D. to obtain maximum length.

		LESS HOS	SIZE							
MODEL	I.D.	0.D.	FT.	PSI	APRX. LBS.	MODEL	APRX. LBS.	INDEX		
EZ-SG17-M325	3/8"	11/16"	25'	3000	46	EZ-SG17L-M325	39	3		
EZ-SG19-M350	3/8"	11/16"	50'	3000	63	EZ-SG19L-M350	51	5		
EZ-SG17-M425	1/2"	13/16"	25'	2500	46	EZ-SG17L-M425	39	4		
EZ-SG19-M450	1/2"	13/16"	50'	2500	65	EZ-SG19L-M450	51	6		

EZ-SG SERIES HIGH PRESSURE :: HP

Reels are furnished standard with S.A.E. 100R16 #1 or #2 wire braid hose suitable for grease and hydraulic oil applications. Maximum temp. 250° F. Note: Do not exceed listed hose 0.D. to obtain maximum length.

- F										
		LESS HOS	SIZE							
MODEL	I.D.	0.D.	FT.	PSI	APRX. LBS.	MODEL	APRX. LBS.	INDEX		
EZ-SG17-H125	1/4"	9/16"	25'	5000	45	EZ-SG17L-H125	39	4		
EZ-SG19-H150	1/4"	9/16"	50'	5000	62	EZ-SG19L-H150	51	7		
EZ-SG17-H325	3/8"	11/16"	25'	4000	46	EZ-SG17L-H325	39	4		
EZ-SG19-H350	3/8"	11/16"	50'	4000	63	EZ-SG19L-H350	51	8		

EZ-SGW SERIES WELDING HOSE REELS :: SGW

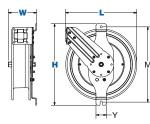
Hose supplied on reel Oxy-Acetylene or T-Grade. Oxy-Acetylene is twin-siamese type meeting R.M.A. and C.G.A. type V.D. grade R specifications. Use of other types of hose is not recommended. Reels with "T Grade" hoses are used for a wide variety of gases, such as MAPP, propage, natural and fuel. Note: Do Not Exceed Listed Hose O.D. To Obtain Max. Length.

mar, propano, natara and not. Note to Note to Exceed Listed Note of the Ostalin Mark Longin											
		LESS HOS	SE	SIZE							
MODEL	GAS	I.D.	FT.	PSI	APRX. LBS.	MODEL	APRX. LBS.	INDEX			
EZ-SG17W-150	0xy/Act	1/4"	50'	200	59	EZ-SG17WL-150	47	9			
EZ-SG19W-175	0xy/Act	1/4"	75'	200	77	EZ-SG19WL-175	60	10			
EZ-SG17WT-150	T Grade	1/4"	50'	200	59	EZ-SG17WTL-150	47	9			
EZ-SG19WT-175	T Grade	1/4"	75'	200	77	EZ-SG19WTL-175	60	10			

Less hose EZ-SGW Series models comes with inlet hose

REEL DIMENSIONS Technical Data Sheets Available On Website

SIZE INDEX	W	н	L	Υ	М
1	61/4"	15 ¹ /2"	131/2"	21/2"	14"
2	63/4"	15 ¹ /2"	131/2"	21/2"	14"
3	63/4"	191/2"	17"	21/2"	18"
4	71/4"	191/2"	17"	21/2"	18"
5	81/2"	22"	191/2"	27/8"	201/2"
6	93/8"	22"	191/2"	27/8"	201/2"
7	9"	22"	191/2"	27/8"	201/2"
8	91/2"	22"	191/2"	27/8"	201/2"
9	87/8"	191/2"	17"	21/2"	18"
10	101/2"	22"	191/2"	21/2"	201/2"
	0v	erall Dimensi	ons —	Base —	Mounting Pattern





SPRING DRIVEN WELDING HOSE REELS EZ-P-W& EZ-SHW SERIES

COXREELS® EZ-P-W and EZ-SHW Series spring driven "Welding" hose reels are the ideal solution for managing bulky twin line welding hose. The P-W Series, like the EZ-P Series, is more compact in size and shares the reputation for long lasting performance. The EZ-SHW Series has a larger chassis and frame to accommodate longer lengths of welding hose and Coxreels' original Super Hub dual axle support system for increased stability during operation, less vibration and greater structural integrity.

OXYGEN-ACETYLENE WELDING HOSE REELS

Hose supplied on reel is twin-siamese type meeting R.M.A. and C.G.A. type V.D. grade R specifications. Use of other types of hose is not recommended. Note: Do Not Exceed Listed Hose 0.D. To Obtain Max. Length.

		LESS HOS	E	SIZE			
MODEL	I.D.	FT.	PSI	APRX. LBS.	MODEL	APRX. LBS.	INDEX
EZ-P-W-125	1/4"	25	200	46	EZ-P-WL-125	39	1
EZ-SHW-150	1/4"	50	200	64	EZ-SHWL-150	52	2
EZ-SHW-175	1/4"	75	200	80	EZ-SHWL-175	63	3
EZ-SHW-1100	1/4"	100	200	84	EZ-SHWL-1100	62	3

DUAL FUEL WELDING HOSE REELS

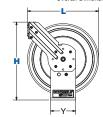
Hose supplied on reel is twin-siamese type grade "T." Grade "T" reels and hoses are used for a wide variety of gases, such as MAPP, propane, natural and fuel. Note: Do Not Exceed Listed Hose O.D. To Obtain Max. Length.

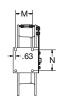
propario, natara and taon total point about a local mode of the option in the contract of the											
		LESS HOS	SE .	SIZE							
MODEL	I.D.	FT.	PSI	APRX. LBS.	MODEL	APRX. LBS.	INDEX				
EZ-P-WT-125	1/4"	25	200	46	EZ-P-WTL-125	39	1				
EZ-SHWT-150	1/4"	50	200	64	EZ-SHWTL-150	52	2				
EZ-SHWT-175	1/4"	75	200	80	EZ-SHWTL-175	63	3				
EZ-SHWT-1100	1/4"	100	200	84	EZ-SHWTL-1100	62	3				

REEL DIMENSIONS Technical Data Sheets Available On Website

SIZE INDEX	w	н	L	Х	Y	М	N
1	81/2"	185⁄8"	17"	6"	6"	4"	5"
2	10 ¹ /4"	21 ¹ /4"	19 ¹ /2"	6"	6"	4"	5"
3	101/4"	251/2"	24"	6"	6"	4"	5"
	,	Warell Dimension		D.		Mountin	a Dottorn









Based on an independent evaluation performed by COXREELS Depending on certain conditions, results may var



EZ-P-W & EZ-SHW SERIES:: REEL SPECIFICATIONS

- · External fluid path with 90° full-flow dual ported brass swivel offering both connections from the same side of the reel
- · Swivel lock bracket ensures maximum safety
- · Swivel Seals: VITON®

DESIGN & STRUCTURE

- · Designed for Oxy-Acetylene or "T" grade welding hose
- · Single pedestal reel with space saving design facilitates workplace organization
- · Guide arm adjusts to wall, floor & overhead positions
- · Solid one piece, heavy gauge 1/4" steel base & support post for maximum stability
- · 1" solid steel axle & lubricated precision bearings for smooth rotation
- Coxreels' exclusive Super Hub™ dual axle support system on models with size index #2 & #3

EZECOIL RETRACTION

- **OUR PATENTED SAFETY SYSTEM THAT RETRACTS UP TO** 80% SLOWER THAN CONVENTIONAL SPRING DRIVEN REELS
- · Enclosed factory tuned & matched cartridge-style spring motor
- · Non corrosive stainless steel spring, pawl & zinc plated ratchet
- · Multi-position non-sparking lock ratchet mechanism secures hose at desired length

SIGNATURE FEATURES

- · Professional grade heavy duty steel construction
- Durable proprietary CPC[™] powder coat process
- · Rolled edges & ribbed discs provide strength & safety
- · Leading 2-year manufacturer's limited warranty
- · Made in the U.S.A. Sold & Supported Worldwide

POSSIBLE FIELDS OF APPLICATION

- · Manufacturing Plants
- · Maintenance, Repair & Operations
- · Welding / Service Trucks
- Welding Shops
- · Garage Settings
- Automotive & Fleet Maintenance
- Pipelines
- · Mining, Construction & Railroad Operations





- Hoses
- · Mounting Brackets Assorted Reel Accessories



EZ-PC SERIES POWER CORD REELS



(UL) Listed †

EZ-PC SERIES :: REEL SPECIFICATIONS

N Listed **

- External heavy gauge CPC™ powder coated steel components cover for simple slip ring routine maintenance
- · Electrical current runs through a 25 Amp / 600V rated slip ring (35Amp on select models)
- · Include 5' lead cable & grounding plug (Except on less cord models)

DESIGN & STRUCTURE

- · Selection of electrical accessories
- · Single pedestal cord reel with space saving design facilitates workplace organization
- · Guide arm adjusts to wall, floor & overhead positions
- · Solid one piece, heavy gauge 1/4" steel base & support post for maximum stability
- Coxreels' exclusive Super Hub™ dual axle support system on models with size index #3 & #4
- 1" solid steel axle & lubricated precision bearings for smooth rotation

EZ_COIL RETRACTION

- OUR PATENTED SAFETY SYSTEM THAT RETRACTS UP TO 80% SLOWER THAN CONVENTIONAL SPRING DRIVEN REELS
- · Enclosed factory tuned & matched cartridge-style spring motor
- · Non-corrosive stainless steel spring, pawl & zinc plated
- · Multi-position lock ratchet mechanism secures cord at desired length

SIGNATURE FEATURES

- · Professional grade heavy duty steel construction
- Durable proprietary CPC[™] powder coat process
- · Rolled edges & ribbed discs provide strength & safety
- · Leading 2-year manufacturer's limited warranty
- · Made in the U.S.A. Sold & Supported Worldwide

POSSIBLE FIELDS OF APPLICATION

- · Power Tools
- · Light Source
- · General Industrial
- · Manufacturing Plants
- · Workshops

ACCESSORIZE YOUR REEL :: PG 17





· Automotive & Fleet **Service Centers**

· Construction Sites

COXREELS® EZ-PC Series spring driven "Power Cord" reels are heavy duty, industrial grade power sources. They replace tangled extension cords and self-retract to increase safety, productivity and efficiency. Modeled after the EZ-P and EZ-SH Series, the EZ-PC Series are designed for long-lasting, trouble-free performance even under the most demanding conditions.

FOR INDOOR USE ONLY!

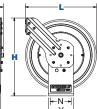
All models rated at 115 volts, 60 hz single phase only.

			CORD					SIZE
MODEI	ACCESSORY	AWG / NO COND.	CORD FT.	TYPE	VOLTS	AMPS	APRX. LBS.	INDEX
EZ-PC13-5016-A	Single Industrial Receptacle [†]	16/3	50	SJ0	115	13	36	1
EZ-PC24-0016-A	i i	16/3	100	SJ0	115	13	73	4
EZ-PC13-5012-A		12 / 3	50	SJ0	115	20	40	1
EZ-PC24-0012-A		12/3	100	SJ0	115	20	81	4
EZ-PC13-5012-B	Quad "4 Plug" Industrial Receptacle [†]	12 / 3	50	SJ0	115	20	41	1
EZ-PC24-0012-B	88 0	12/3	100	SJ0	115	20	84	4
EZ-PC13-5016-C	Fluorescent Tube Light - Shock Absorbing & Shatter Resistant [†]	16/3	50	SJT0	115	0.3	37	1
EZ-PC24-0016-C		16/3	100	SJT0	115	0.3	75	4
EZ-PC13-5016-D	Fluorescent Angle Light with Tool Tap Plug [†]	16/3	50	SJT0	115	13	37	1
EZ-PC24-0016-D	Tap ring	16 / 3	100	SJT0	115	13	73	4
EZ-PC13-5016-D2	Dual Fluorescent Angle Light with Tool Tap Plug [†]	16/3	50	SJT0	115	12	37	1
EZ-PC24-0016-D2		16/3	100	SJT0	115	12	73	4
EZ-PC13-5016-E	Incandescent Caged Drop Light with Tool Tap	16/3	50	SJT0	115	13	36	1
EZ-PC24-0016-E	Plugt	16/3	100	SJT0	115	13	73	4
EZ-PC13-5016-F	Duplex G.F.C.I. Metal Industrial Receptacle [†]	16 / 3	50	SJ0	115	13	38	1
EZ-PC24-0016-F	-	16/3	100	SJ0	115	13	73	4
EZ-PC13-5012-F		12/3	50	SJ0	115	20	42	1
EZ-PC24-0012-F		12/3	100	SJ0	115	20	83	4
EZ-PC24-0016-X	With Hose, With Cord, Less Accessory	16/3	100**	SJ0	115	13	71	4
EZ-PC13-5012-X		12/3	50**	SJ0	115	20	40	1
EZ-PC24-0012-X		12 / 3	100**	SJ0	115	20	81	4
EZ-PC13L-5016	Less Hose, Less Cord, Less Accessory	16/3	50*	SJ0	115	25	31	1
EZ-PC24L-0016		16 / 3	100*	SJ0	115	25	62	4
EZ-PC13L-5012		12 / 3	50*	SJ0	115	25	29	1
EZ-PC24L-0012		12 / 3	100*	SJ0	115	25	64	4

RFFI NIMFNSIANS Tachnical Data Sheets Available On Website

ILLE DIMENSION DIECNNICAI DATA SNEETS AVAIIABLE UN WEDSITE									
SIZE INDEX	w	н	L	Х	Y	М	N		
1	81/2"	14 ⁷ /8"	131/2"	5"	6"	3"	5"		
2	11"	185⁄8"	17"	6"	6"	4"	5"		
3	101/8"	21"	191/2"	6"	6"	4"	5"		
4	101/4"	251/2"	24"	6"	6"	4"	5"		
	Ove	rall Dimens	sions —	□ Ba	ise —	Mountin	g Pattern ·		







STATIC DISCHARGE CABLE REELS

EZ-SD SERIES

COXREELS® EZ-SD "Static Discharge" cable reels are built heavy duty and designed for long lasting performance. They are specifically design to be used in combustible environments where the static buildup could ignite a spark and subsequent explosion. Static discharge or grounding reels are commonly paired with fuel hose reels found on page 16.

SPRING STATIC DISCHARGE REELS WITH GALVANIZED CABLE

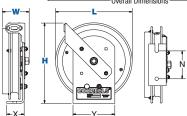
	WITH GALVA	NIZED CABLE	LESS	SIZE		
MODEL	FT.	0.D.	APRX. LBS.	MODEL	APRX. LBS.	INDEX
EZ-SD-35	35	5/32"	18	-	-	1
EZ-SD-50	50	5/32"	20	EZ-SDL-50	18	1
EZ-SD-75	75	5/32"	31	-	-	2
EZ-SD-100	100	5/32"	32	EZ-SDL-100	28	2

SPRING STATIC DISCHARGE REELS WITH STAINLESS STEEL CABLE

M	ITH STAINLES	SS STEEL CAB	LESS	LESS CABLE		
MODEL	FT.	0.D.	APRX. LBS.	MODEL	APRX. LBS.	SIZE INDEX
EZ-SD-35-1	35	5/32"	18	-	-	1
EZ-SD-50-1	50	5/32"	20	EZ-SDL-50	18	1
EZ-SD-75-1	75	5/32"	31	-	-	2
EZ-SD-100-1	100	5/32"	32	EZ-SDL-100	28	2

REEL DIMENSIONS Technical Data Sheets Available On Website

SIZE INDEX	w	н	L	Х	Y	N
1	37/8"	11 ¹ /2"	11"	21/2"	6"	4"
2	4"	15"	141/2"	21/2"	6"	4"
		Overell Dimoneione		Do	00	Mounting Dottorn





Based on an independent evaluation performed by COXREELS Depending on certain conditions, results may vary.



EZ-SD SERIES :: REEL SPECIFICATIONS

STATIC DISCHARGE

- Available with 7 strand x 7 wire galvanized steel or stainless steel cable
- · High visibility orange vinyl cable cover
- Includes cable, ball stop & 50 Amp grounding clamp (100 Amp copper grounding clamp available, consult factory)

DESIGN & STRUCTURE

- Compact static discharge cable reel available in spring rewind or direct hand crank retraction
- Commonly paired with fuel reels & used in combustible environment for grounding purposes
- Guide arm adjusts to wall, floor, vehicle & overhead positions
- Solid one piece, heavy gauge 1/4" steel base for maximum stability
- 1" solid steel axle & lubricated precision bearings for smooth rotation
- · Bottom of base is un-powder coated to ground reel

EZ-COIL RETRACTION

- OUR PATENTED SAFETY SYSTEM THAT RETRACTS UP TO 80% SLOWER THAN CONVENTIONAL SPRING DRIVEN REELS
- Enclosed factory tuned & matched cartridge-style spring motor
- Non corrosive stainless steel spring, pawl & zinc plated ratchet
- Multi-position non-sparking lock ratchet mechanism secures cable at desired length

SIGNATURE FEATURES

- · Professional grade heavy duty steel construction
- Durable proprietary CPC™ powder coat process
- · Rolled edges & ribbed discs provide strength & safety
- Leading 2-year manufacturer's limited warranty
- · Made in the U.S.A. Sold & Supported Worldwide

POSSIBLE FIELDS OF APPLICATION

- Fuel / Service Trucks
- Fuel Storage & Dispensing Systems
- Ground Support
- Aviation Static Grounding
- Aviation Refueling
- · Vehicle Refueling
- Marine / Ship Refuiling / Offshore
- Oil Refinery



· Mounting Brackets

Assorted Reel Accessories



EZ-DEF SERIES & EZ-FUELING REELS SPRING DRIVEN FUEL HOSE REELS



EZ-DEF & EZ-FUELING SERIES: REEL SPECIFICATIONS

DEF SERIES SWIVEL

- · Non-corrosive stainless steel 90° full flow NPT swivel for Diesel Exhaust Fluid (DEF) dispensing applications.
- Swivel seals: Viton®

 DEF dispensing hose designed to convey the high-purity, aqueous urea solution DEF. Temperature Range: -40°F to +257°F

FUEL SERIES SWIVEL

- · Machined from solid brass 90° full-flow NPT swivel inlet for fuel dispensing applications. Electroless nickel plated steel swivel on 1" models
- · Swivel seals: Nitrile

FUEL SERIES HOSE

· Fuel dispensing hose designed to convey non-aromatic fuels including diesel, kerosene, fuel oil & heating oil. Temperature Range: -20°F to +190°F

· Each of these reels is built of their standard series with their own unique features & benefits

EZ_COIL RETRACTION /

- OUR PATENTED SAFETY SYSTEM THAT RETRACTS UP TO 80% SLOWER THAN CONVENTIONAL SPRING DRIVEN REELS
- · Enclosed factory tuned & matched cartridge-style spring motor
- · Non-corrosive stainless steel spring, pawl & zinc plated ratchet
- · Multi-position lock ratchet mechanism secures hose at desired length

SIGNATURE FEATURES

- · Professional grade heavy duty steel construction
- Durable proprietary CPC[™] powder coat process
- · Rolled edges & ribbed discs provide strength & safety
- · Leading 2-year manufacturer's limited warranty
- · Made in the U.S.A. Sold & Supported Worldwide

POSSIBLE FIELDS OF APPLICATION

- Vehicle Refueling
- Tank Trucks
- Fuel/Lube Trucks
- Fuel Storage & Dispensing Systems
- DEF Storage & **Dispensing Systems**
- · Aircraft Refueling
- · Marine/Ship Refueling/ **Offshore**

ACCESSORIZE YOUR REEL :: PG 17

- 0-Rings & Swivels
- Hoses
- · Mounting Brackets · Assorted Reel Accessories

COXREELS® EZ-DEF Series are equipped with a stainless steel external full-flow swivel and chemical resistant Viton® seals to provide a safe, reliable Diesel Exhaust Fluid (DEF) dispensing solution. The swivel is easy to access for simple seal maintenance and fast DEF dispenser hose installation. Coxreels® professional DEF reeling systems are available in heavy-duty single pedestal (EZ-SH Series) or supreme-duty dual pedestal (EZ-T Series) configurations. Both versatile designs are outfitted with Coxreels' original Super Hub™ dual axle support systems to increase stability and reduce vibration during operation, making these reels the perfect DEF handling solutions for either stationary or rugged mobile applications.

EZ-DEF-SH SERIES MODELS

modele die equipped mai 22. Need note 20 not exceed note end to estam maximum longum									
		LESS HOSE	SIZE						
MODEL	I.D.	0.D.	FT.	PSI	APRX. LBS.	MODEL	APRX. LBS.	INDEX	
-	1/2"	7/8"	50	300	-	EZ-SHL-N-450-BBX	46	2	
EZ-SH-525-DF-BBX	3/4"	11/8"	25	300	57	-	45	3	
EZ-SH-550-DF-BBX	3/4"	11/8"	50	300	76	-	56	6	

EZ-DEF-T SERIES MODELS

Models are equipped with DEF hose Note: No not exceed listed hose O.D. to obtain maximum length

		LESS HOSE	SIZE					
MODEL	I.D.	0.D.	FT.	PSI	APRX. LBS.	MODEL	APRX. LBS.	INDEX
-	1/2"	7/8"	50	300	-	EZ-TSHL-N-450-BBX	55	1
-	3/4"	11/8"	35	300	-	EZ-TSHL-N-535-BBX	67	3
EZ-TSH-550-DF-BBX	3/4"	11/8"	50	300	91		-	3

COXREELS® EZ-Fuel Dispensing Reels are designed to handle various non-aromatic fuel applications including diesel, kerosene, fuel oil and heating oil.

Coxreels® professional fuel dispensing reels are available in heavy-duty single pedestal (EZ-SH Series) or supreme-duty dual pedestal (EZ-T Series) .These fuel reels are an essential component found in utility, ground support, and bulk liquid handling transport services mounted on fuel storage & dispensing systems, fuel/lube trucks, aircraft refuelers, and tank trucks. The convenient uncoiling systems with the added hose control allow the operator to efficiently handle fuel transfers.

FUEL HOSE SH SERIES

modelo di o oquippod i			or oncoon			axa rongun		
		HOSE	LESS HOSE	SIZE				
MODEL	I.D.	0.D.	FT.	PSI	APRX. LBS.	MODEL	APRX. LBS.	INDEX
EZ-SHF-525	3/4"	13/16"	25	300	57	EZ-SHL-N-525-BXN	45	3

FUEL HOSE T SERIES

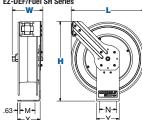
Models are equipped with fuel hose Note: Do not exceed listed hose O.D. to obtain maximum length.

		HOSE				LESS HOSE		SIZE
MODEL	I.D.	0.D.	FT.	PSI	APRX. LBS.	MODEL	APRX. LBS.	INDEX
EZ-TSHF-550	3/4"	13/16"	50	300	91	EZ-TSHL-N-550-BXN	70	5

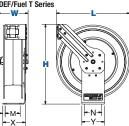
REEL DIMENSIONS Technical Data Sheets Available On Website

SIZE INDEX	W	н	L	Х	Υ	М	N
1	93⁄8"	211/4"	191/2"	6"	6"	4"	5"
2	97/8"	251/2"	24"	6"	6"	4"	5"
3	97⁄8""	251/2"	24"	8"	9"	7"	8"
4	12"	251/2"	24"	8"	9"	7"	8"
5	10"	251/2"	24"	8"	9"	7"	8"

Overall Dimensions F7-DFF/Fuel SH Series



Mounting Pattern F7-DFF/Fuel T Series





ACCESSORIES

SWIVELS & O-RING COMPATIBILITY CHART

		Brass	Zinc Plated Steel	Electroless Nickel Plated Steel	Stainless Steel	Aluminum	Melonized Steel		Inte	nded a	as a c	enera	ıl guid	leline	only. l	Jsers	must onsult	test u	nder t	heir o	wn o	perati tion is	ing s not l	listed.			
	1/4"	•	•				•		•						•		oor I	4 =									
	3/8"	•	•		•]								<u></u>	RASED										
Available	1/2"	•	•		•			1								BASE				300°F)				Ē			_
Swivel I.D. Female NPT fittings	3/4"	•			•			1		+25°F)	200°F)	300°F)	400°F)		KEROSENE	(PETROLEUM BASED)	ORIC ACID			2	_		STEAM (BELOW 300°F)	(300°F TO 400°F)			WATER (UP TO 200°F)
(*BSPT fittings available)	1"			•	•			1	N H	2	2	2	2	EZE	, K	(PETR)		. 0	z	OXYGEN (200°F	OXYGEN (COLD)	ES	ELOW	00°F T	ш	WATER	(UP T0
	1 1/2"			•	•	•]	7	30,	+25°F	NR (200°F	NR (300°F	NTIFREEZ	5	띯	AOTOR (ITROGEN	GEN	GEN	PESTICIDES	AM (B	AM (3	SEWAGE	×	ER
	2"			•	•]	ACET	AR	AIR	AIR	AR	ANT	THE SE	GREA		Ā	Ĕ	ŏ	ŏ	PES	STE	STEAM	SEV	SEA	×.
Available	Buna	•	•	•	•	•			1	1	1	3	4	2	1	1 :	3 1	1	1	4	2	2	4	4	1	1	1
Swivel Seals	EPDM	•	•	•	•	•		→	. 1	1	1	2	4	1	4	4 2	2 4	4	1	4	2	4	1	2	1	1	1
(Refer to O-Ring Compatibility Chart for	Viton®	•	•	•	•	•	•	→	. 1	2	1	1	1	2	1	1	1	1	1	2	1	1	2	3	2	2	2
desired application)	AFLAS			•	•			\longrightarrow	1	3	1	1	1	1	2	2	1 2	1	1	4	2	1	2	3	1	1	1



Brass Swivels

CNC machined from solid brass swivels are built for general multi-purpose applications. Configured in a 90 degree fluid path with full flow designed. Working pressure up to 3000 PSI & -40°F to 400°F*.



Zinc Plated Steel Swivels

Machined from strong low carbon steel and configured in a 90 degree fluid path with full flow designed. Zinc plated steel swivels are recommended for non-corrosive applications. Working pressure up to 5000 PSI & -40°F to 40°F*.



Electroless Nickel Plated Steel Swivels

Machined from strong low carbon steel and configured in a 90 degree fluid path with full flow designed. Nickel plated steel swivels are recommended for mildly corrosive applications. Working pressure up to 4000 PSI & -40°F to 400°F*.



Stainless Steel Swivels

Machined from high quality, pure 316 stainless steel and configured in a 90 degree fluid path with full flow design. Stainless steel swivels offer superior corrosion protection. Working pressure up to 5000 PSI & -40°F to 400°F*.



Aluminum Swivels

Machined from lightweight aluminum and configured in an in-line fluid path with full flow design. Working pressure up to 600 PSI & -40°F to



Melonized Steel Swivels

Configured in a 90 degree fluid path with 1/4" ports, melonized steel swivels are used for hydraulic applications. Working pressure up to 10.000 psi & -5°F to 400°F*.

*Temperature rating depends on the seal type selected

HOSE UPGRADES

Nitrile Hose

Premium high quality, oil resistant, multi-purpose hose that is excellent for air and water service and many other chemical applications. The high tensile textile cord reinforcement provides excellent kink resistance. This industrial grade hose exceeds RMA Class A-High Oil Resistance requirements. Electrically non-conductive with a minimum resistance of one megohm per inch at 1000 volts DC. Temperature Range: -20°F to +212°F.

SUFFIX	TUBE MATERIAL	COVER	REINFORCEMENT BRAIDS	I.D.	0.D.	PSI	WEIGHT (LBS/FT.)
OG	Black Nitrile	Black Neoprene	2 Textile Spirals	1/4"	1/2"	300	0.12
OG	Black Nitrile	Black Neoprene	2 Textile Spirals	3/8"	11/16"	300	0.17
OG	Black Nitrile	Black Neoprene	2 Textile Spirals	1/2"	27/32"	300	0.26
OG	Black Nitrile	Black Neoprene	4 Textile Spirals	3/4"	15/32"	300	0.39

EPDM Hose

Versatile general purpose hose that is excellent for air and water service and many agricultural chemical transfer applications. The EPDM tube and cover resists heat, sunlight, ozone and weathering. The high tensile textile cord reinforcement provides excellent kink resistance. This industrial grade hose exceeds RMA class C medium oil resistance requirements. Temperature Range: -40°F to +21°2°F. *NOT SUITABLE FOR THE TRANSFER OF PETROLEUM PRODUCTS.

SUFFIX	TUBE MATERIAL	COVER	REINFORCEMENT BRAIDS	I.D.	0.D.	PSI	WEIGHT (LBS/FT.)
RH	Black EPDM	Red EPDM	2 Textile Spirals	1/4"	1/2"	300	0.12
RH	Black EPDM	Red EPDM	2 Textile Spirals	3/8"	11/16"	300	0.17
RH	Black EPDM	Red EPDM	4 Textile Spirals	1/2"	27/32"	300	0.25
RH	Black EPDM	Red EPDM	4 Textile Spirals	3/4"	15/32"	300	0.37

DEF Hose

DEF dispensing hose with stainless steel fittings is designed to convey the high-purity, aqueous urea solution DEF (Diesel Exhaust Fluid). Hose tube compound is specially formulated with low extraction EPDM and peroxide cured to provide superior extraction levels to significantly reduce contamination that can clog a selective catalytic reduction (SCR) system and stop diesel engine of a vehicle. Verified to meet ISO 22241-1. Temperature Range: -40°F to +25°F. Available in 25° & 50' lengths

SUFFIX	TUBE MATERIAL	COVER	REINFORCEMENT BRAIDS	I.D.	0.D.	PSI	WEIGHT (LBS/FT.)
DF	Peroxide cured, low extraction, EPDM	Peroxide cured, low extraction, EPDM	Polyester braid	3/4"	11/8"	300	0.30

^{*}Stainless steel swivel with Viton® seals is required for DEF applications. **Consult factory for different hose length.

ADAPTORS & — REDUCERS



Adaptors are used where the size of the connection device is larger than, or of an equivalent size, to the entry thread of the enclosure.

Reducers are used where the thread size of the entry device is smaller than the entry thread of the enclosure.

REDUCERS

PART NO.	O. FITTING DESCRIPTION			
10780	NPT	3/8" NPT-Female x 1/4" NPT-Male	300 MAX	
7541	NPT	½" NPT-Male x ½" NPT-Female	150 MAX	
7545	NPT	1/2" NPT-Male x 3/8" NPT-Female	200 MAX	
7845	NPT	1" NPT-Female x ¹ /2" NPT-Female	3,000 MAX	
7845-1	NPT	1" NPT-Male x 3/4" NPT-Female	3,000 MAX	
1578	NPT	1½" NPT-Male x 1¼" NPT-Female	300 MAX	

ADAPTERS

10781	GHT	1/2" NPT - Female x 3/4" Garden - Male	250 MAX
10782	GHT	1/2" NPT - Male x 3/4" Garden - Male	250 MAX
10783	GHT	3/4" NPT - Male x 3/4" Garden - Male	250 MAX
10784	NPT	1" NPT - Male x 1" NPT-Male	4,000 MAX
7540	NPT	1/2" NPT - Male x 3/4" NPT - Female	6,000 MAX
7540-1	NPT	1/2" NPT - Male x 1/4" NPT - Female	6,000 MAX
7765-1	NST	1" NPT - Male x 1" NST - Male	300 MAX
7765-2	NST	1½" NPT - Male x 1½" NST - Male	300 MAX
7817	JIC	¹ / ₂ " NPT - Male x 7/16-20 (-5) JIC	4,000 MAX
7818	JIC	3/8" NPT - Male x 1/2-20 (-4) JIC	4,000 MAX
7821	BSP	¹/2" -14 NPT - Male x ¹/4" 19 BSP - Female	4,500 MAX
7848	NPT	¹ / ₂ " - 14 NPT - Male x M14 1 ¹ / ₂ " Female	6,000 MAX
8165	Victaulic	2" NPT - Male x Victaulic	1,000 MAX



ACCESSORIES

MOUNTING 8	REEL SERIES							
ROLLER B	PART NO.	d-Z3	EZ-SH, EZ-MP & EZ-HP	EZ-T	EZ-EN	EZ-P-W & EZ-SHW	EZ-PC	
• ===	Swing Bracket For vertical surface mounting, allows reel	15720	•	•		•	•	•
	to swing 180°. Powder coated crinkle black 3/16" steel. Weight: 5 lbs.	15725			•			
	Swivel Bracket For horizontal surface mounting, ball bearing rotation, allows reel to swivel 345°. Powder coated crinkle black heavy gauge steel. Weight: 6 lbs. NOT FOR USE IN CEILING APPLICATIONS.	15721	•	•	•	•	•	•
	EZ-Up Bracket Reel easily slides in & out for easy overhead mounting. Use as an atternative to the #MR-1. Must be ordered with #15724 for "1" or "H" beam installations. Weight: 6.5 lbs.	15723	•	•	•	•	•	•
	EZ-Up "I" or "H" Beam Adapter Must be ordered with #15723. Powder coated crinkle black, all steel construction. Weight: 5 lbs.	15724	•	•	•	•	•	•
	Mounting Bracket For overhead mounting, fits 3" to 81/2" flange on "I" or "H" beam. Powder		•	•		•	•	•
"I" or "H" beam. Powder coated crinkle black 3/16" bent steel. Weight: 13 lbs.		MRT-1			•			
	4-Way Roller Bracket Heavy gauge steel, powder coated Coxreels	4RB 1/4"-3/4"	•	•	•	•	•	•
powder coated Coxreels blue (4RB) Available in stainless steel (4RB-SS). Weight: 1 lbs.		4RB-SS	•	•	•	•	•	•

E7_C CEDIEC	EZ-S SERIES MOUNTING &			EZ-S SERIES MODELS			
ROLLER B		-SR13 & -SL13	-SR15 & -SL15	-SR17 & -SL17	-SR19 & -SL19		
		PART NO.	EZ		EZ	EZ	
		15726-13	•				
	Dual Side Mount Bracket	15726-15		•			
	Heavy gauge steel, powder coated crinkle black. Weight: 5 lbs.	15726-17	•	•			
		15726-19				•	
1:	Single Side	SMB1	•	•			
	Mount Bracket Heavy gauge steel, powder coated crinkle	SMB2		EZ-SL1	•		
	blackWeight: 2 lbs.	SMB3				•	

PVC INLET HOSE ASSEMBLIES

PART NO.	FITTINGS	I.D.	LENGTH	PSI
5150-1.5	1/4" Male x Female NPT	1/4"	18"	300
5153-1.5	3/8" Male x Female NPT	3/8"	18"	300
5154-1.5	1/2" Male x Female NPT	1/2"	18"	300
5155-1.5	3/4" Male x Male NPT	3/4"	18"	300
5224-1.5	3/8" Male x Male NPT	3/8"	18"	3000
5256-1.5	1/2" Male x Male NPT	1/2"	18"	2500
5290-1.5	3/4" Male x Male NPT	3/4"	18"	1500
5304-1.5	1/4" Male x Male NPT	1/4"	18"	5000
5336-1.5	3/8" Male x Male NPT	3/8"	18"	4000
15717	Garden 3/4" NPTM (w/Part #10781) x 3/4" NP	3/4"	48"	300
5423-1.5	Twin Grade R 1/8" NPTM x BB 9-16 UNF	1/4" Twin	18"	200
5424-1.5	"T" Grade Twin Grade R 1/8" NPTM x BB 9-16 UNF	1/4" Twin	18"	200

90° ELBOWS



PART NO.	FITTING THREAD	I.D.	PSI
6088	Brass LP Male x Female NPT	1/4"	300
208	Brass LP Male x Female NPT	3/8"	300
222	Brass LP Male x Female NPT	1/2"	300
385	Brass LP Male x Female NPT	3/4"	300
500	Steel MP Male x Female NPT	3/8"	3000
1671	Steel MP Male x Female NPT	1/2"	3000
15014	Steel MP Male x Female NPT	3/4"	1250
616	Steel HP Male x Female NPT	1/4"	5000
617	Steel HP Male x Female NPT	3/8"	5000

HOSE	STOPS
& GUA	RDS



HOSE STOPS	HOSE GUARD	HUSE		OVERALL		
PART NO.	PART NO.	I.D.	0.D.	OVENALL		
131	237-1	1/4"	1/2"	21/2"		
633	237-1	1/4" Twin Line		31/2"		
131-3	237-1	3/8"	21/32"	21/2"		
131-4	398-1	1/2"	3/4"	21/2"		
254	-	1/2"	3/4"	31/2"		
430	398-1	3/4"	1"	31/2"		
20214	-	1"	19⁄16"	5"		
20215	-	11/4"	113/16"	5"		
20216	-	11/2"	21/16"	5"		
20217	-	2"	29/16"	5"		

RESTRICTOR	,

END ESTRICTORS	ADD SUFFIX	I.D.	D. DESCRIPTION	
~	-ВХВ	1/4"	Black PVC Bend Restrictor	300
	-ВХВ	3/8"	Black PVC Bend Restrictor	300
	-ВХВ	1/2"	Black PVC Bend Restrictor	300

Designed to limit the degree of bending without compromising the integrity of the hose assembly while also preventing the hose-end from kinking, excessive wearing, and tearing.

QUICK DISCONN	<i>IECTS</i>

PART NO.	I.D.	DESCRIPTION	CONNECTION	PSI
10759-1	1/4"	Quick" Disconnect	NPT (F)	300
10759-2	3/8"	Quick Disconnect	NPT (F)	300

Quick disconnect couplings thread onto end of hose fitting to provide fast, leak-proof connections for low pressure hose lines. Conveniently connect, interchange, and secure pneumatic tools or other spraying devices to any air, water, chemical or other hose lines.



2 YEAR WARRANTY -

Products manufactured by Coxreels are warranted for a period of two years from the date of sale to original purchaser. If within such warranty period any such equipment is proved, to Coxreels' satisfaction, to be defective, Coxreels shall be liable for the repair or, at Coxreels' option, replacement when the product is returned, freight prepaid, to Coxreels' plant or a Coxreels' service dealer. Coxreels' obligation hereunder shall be confined to such repair or replacement and shall be further conditioned upon Coxreels receiving written notice of any alleged defect within ten days after its discovery. Coxreels assumes no responsibility for improper choice of models or where products are used in excess of rated capacities and design functions, or under abnormal conditions. We make available a free engineering service to help with any product selection, application or problem.

Warranty is void if the product or any part thereof has been tampered with, altered, or repaired by other than authorized service personnel. Coxreels' responsibility ceases upon delivery to any common carrier, and we do not, unless previously instructed, insure shipments beyond point of delivery to such carrier. Any products, components or accessories that are not manufactured by Coxreels and are supplied by other manufacturers are subject to their respective guarantees or warranties. Certain products will carry their own warranties. Equipment specially built to customers specifications and requirements is not subject to cancellation nor returnable for credit under any condition. We reserve the right to modify or alter materials, dimensions, design and construction, when necessary, to improve performance.

STATEMENT OF HOSE APPLICATIONS

Coxreels does not manufacture any hose. All hose supplied by Coxreels is selected from reliable commercial sources and is recommended for application on the basis of data supplied by the manufacturer. Coxreels assumes no responsibility for any other application or use. Hose supplied by Coxreels carries the warranty as listed by the manufacturer (90 days).

- Net 30 days on approved credit
 Minimum billing \$25.00
- Service charge 11/2% on past due accounts

• F.O.B. Factory • Our responsibility ceases upon delivery to common carrier. Consignee must file claim for shortage and damaged freight with the carrier.

DELIVERY

• Most standard items are shipped in five - ten business days or less. Consult customer service for availability.

RETURN POLICY -

 No material will be accepted for return without written authorization by the factory, and a return goods authorization number assigned. Materials must be returned prepaid. A 20% restocking fee and a \$5.00 repacking charge normally applies. No material will be accepted for a credit after one year from the date of purchase. Custom products and special orders are not returnable.

Coxreels' Customer Service - 1.800.269.7335

Call and request a Returned Merchandise Authorization# (RMA #). Warranty claims must be made by authorized Coxreels distributors. Be prepared to give the following information: product model number, serial number and purchase invoice number.

- Replacement parts ordered will be invoiced to your account.
 Once given an RMA #, you must write it on all boxes and paperwork. Coxreels will not accept your return without an RMA #.
- · Upon receiving the return, if it is determined to be covered under warranty, a credit memo will be issued and mailed to you for your records.



EASE REVIEW ALL SAFETY INFORMATION BEFORE CHOOSING & USING

SERIOUS INJURY, DEATH & DESTRUCTION OF PROPERTY can result from improper selection or improper use of products described in this catalog. Since COXREELS has no control over the number and variety of applications for which its products may be purchased or the conditions under which they may be used, COXREELS liability on any claim, whether in contract, tort (including negligence), or otherwise, for any loss or damage shall in no case exceed the price paid for product or any part thereof which give rise to claim. However, the general information contained herein shall allow the customer to select and assume all responsibility for product acceptability and fitness for specific applications. As always, COXREELS technical assistance and support is available for your convenience.



WARNING - USER RESPONSIBILITIES

The customer, installer, and end users shall, through analysis and testing, assume sole responsibility in making the final selection of reels and accessories. Furthermore, these parties shall hold COXREELS harmless for all liability, claims, suits, and expenses incurred. These parties shall ensure training, performance, endurance, routine inspections, maintenance, safety precautions and warnings regarding the application are enforced at all times. COXREELS is not responsible for use of products in excess of rated and recommended capacities, design functions, or abnormal conditions.



CAUTION - PROPER SELECTION OF ACCESSORIES

Coxreels offers a wide variety of accessory items and optional features for its reels. It is the sole responsibility of the customer, installer, and end users to **ensure that the proper items and features have been selected** to fit the application. Consult with Coxreels technical support for available accessories and optional features which will help you to keep your product safe in its environment. These items may include mounting brackets, guards, guides, and electrical components.



WARNING - FOLLOW INSTRUCTIONS

The customer, installer, and end users shall ensure that all potential users of these products receive continual training and access to all relevant product manuals and safety instructions. This information should be thoroughly reviewed prior to installation, stored and reviewed continually during use of the product. Coxreels assumes no responsibility for fitness of installation and continued use in specific applications. Any overhead installations should be such that the reel is not supported solely by bolts under tension. A safety chain or cable is necessary to eliminate potential for damage or personal injury.



IMPORTANT - FOLLOW GOOD MAINTENANCE PRACTICES

When receiving your products, establish a program for inspection, testing, and periodic replacement of worn items depending on factors such as; severity of application, frequency of equipment use, and past performance indicators. Use only properly trained persons to perform these duties. Update training periodically. **Document** the maintenance, inspections, and testing of products. **Never allow** an improperly functioning reel or accessory product to be put into use.

Documented inspections shall include in part, pressurized units, swivel joints, hose, hose fittings, cable, mounting hardware, roller guides and any such moving parts. Never allow the use of hoses or cables other than what is intended in the design of the reel. Changes in diameter, weight, length, or flexibility can affect the function and may cause damage or personal injury. Consult specific product manuals, or factory, with any questions regarding proper maintenance practices.

The use of any replacement components other than those provided by Coxreels is prohibited. Coxreels shall be held harmless from any improper selection of such components which may affect function and overall safety of the product.

NOTE: All designs specifications and dimensional data contained in this book are subject to change without notice. No additional warranties express or implied including warranties of merchantability for fitness for a particular purpose, are created by the descriptions and depictions of the products on in this book.





Phone: 480.820.6396 Fax: 480.820.5132
Toll Free: 800.COX.REEL Toll Free Fax: 800.229.REEL

www.coxreels.com info@coxreels.com



EUROPE / MIDDLE EAST / AFRICA Phone: +44 (0) 1536 464 990

Fax: +44 (0) 1536 464 999

www.crireels.com sales@crireels.com